50'x55'=2,750 SqFt

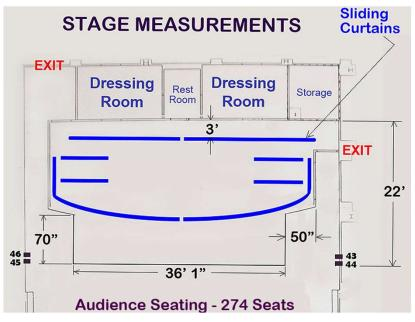
Rosborough Theater

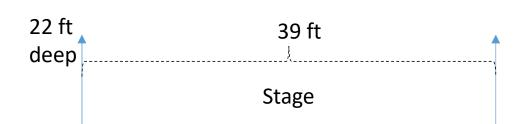
about 300 total seats

Seat 23" wide, 43" row-row

www.youravtv.com/theater.htm

Joon Kim 2023 55ft —









Frank Snyder, 2020/11/11

50 ft

A+B+C 69'x42' = 2,898 SqFt Rosborough Community Rooms About 100 people each room 200 people A+B 300 people A+B+C

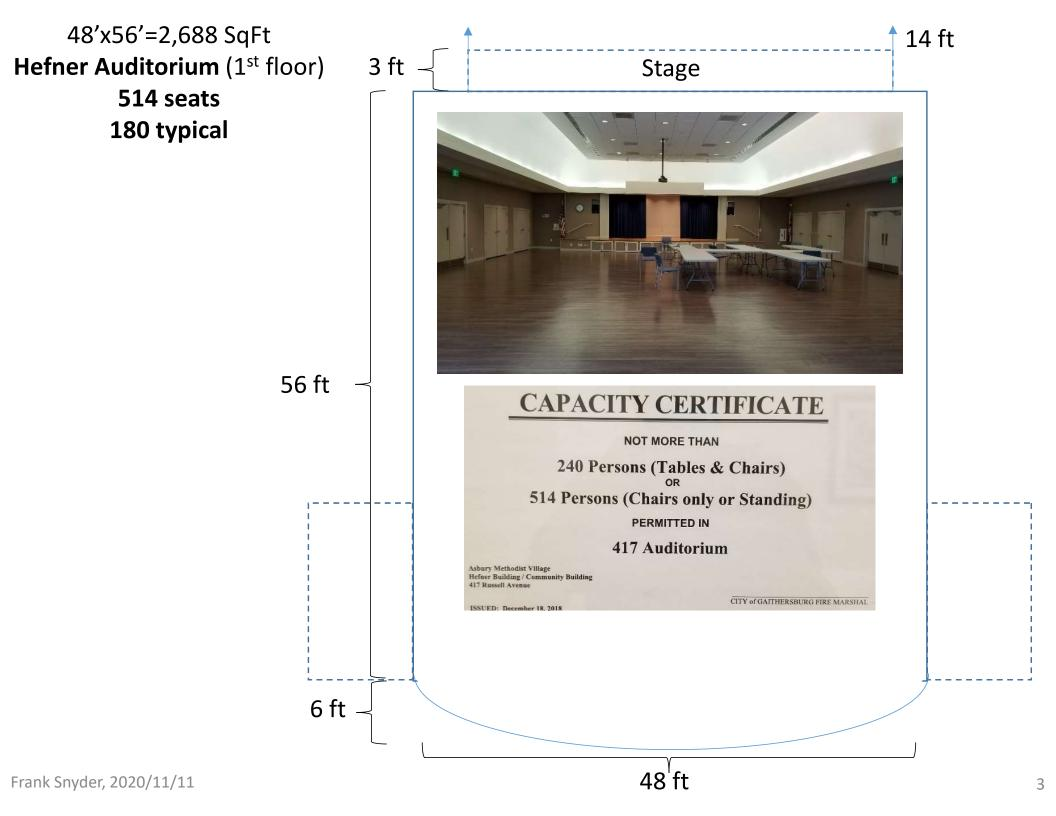
69_,ft



42 ft








41'x66'=2,706 SqFt Parker Hall (Ground floor) 324 people 140 people typical



56'x43'=2,408 SqFt Club Room (Park View) **75 People typical**

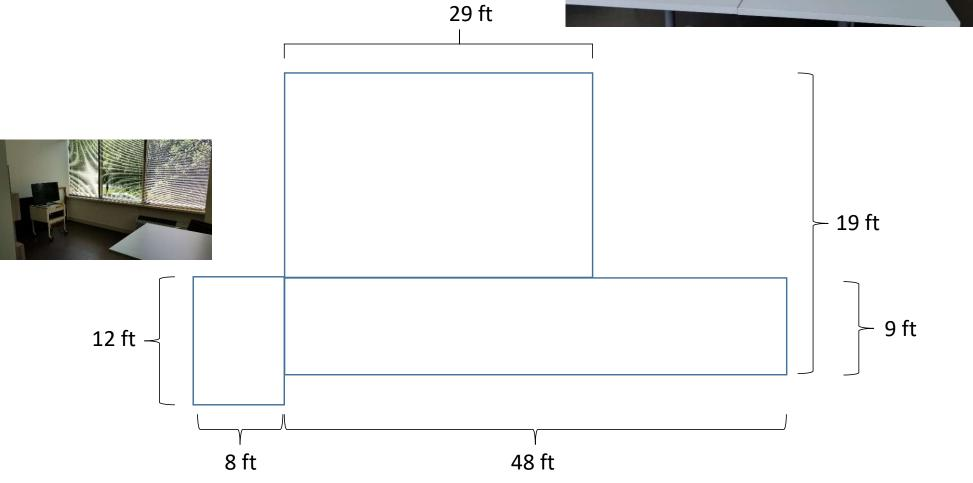






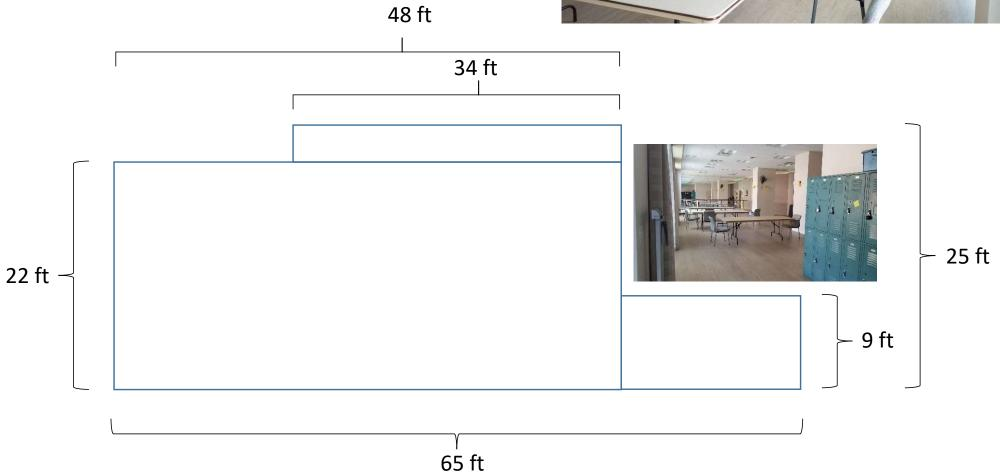
10'x29'+9'x48'+8'x12'=818 SqFt
Arts&Crafts Room (Hefner 1st floor)
27 People typical





22'x48'+9'x17'+3'x34'=1,311 SqFt **Lifestyle Room** (Diamond Ground) **32 people typical** (side obstacles)





30x22=660 SqFt Wallace Community Room 16 to 32 people





CAPACITY CERTIFICATE

NOT MORE THAN

16 Persons

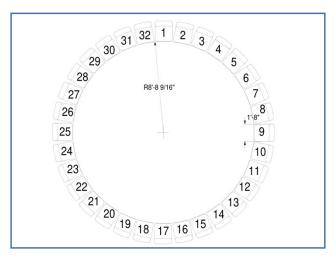
PERMITTED IN

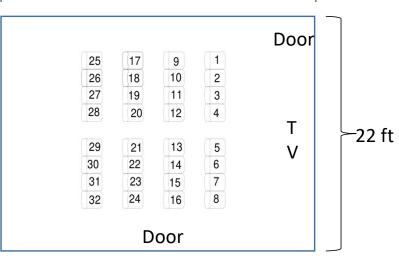
Community Room

Adduty Methodist Village
Wallace Apartments
419 Russell Avenue

CITY of GAITHERSBURG FIRE MARSHALL

ISSUED: December 18, 2018



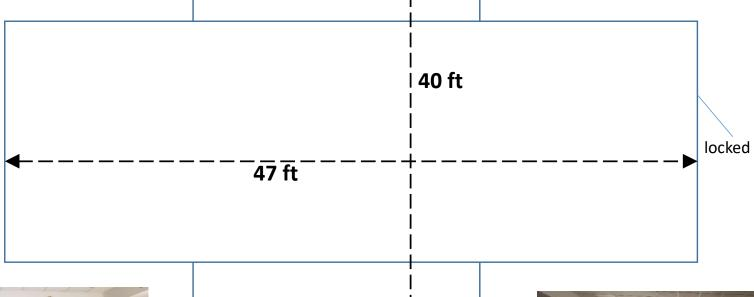


Villas – 400 Building



50 people typical





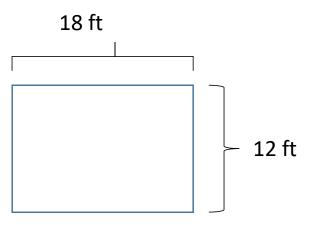


locked

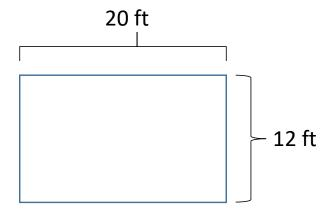


18'x12'=216 SqFt
Hefner 1st Floor
Game Room
(Hefner 1st floor)
6 people typical

12'x20'=240 SqFt
Hefner 1st Floor
Conference Room
(Hefner 1st floor)
8 People typical










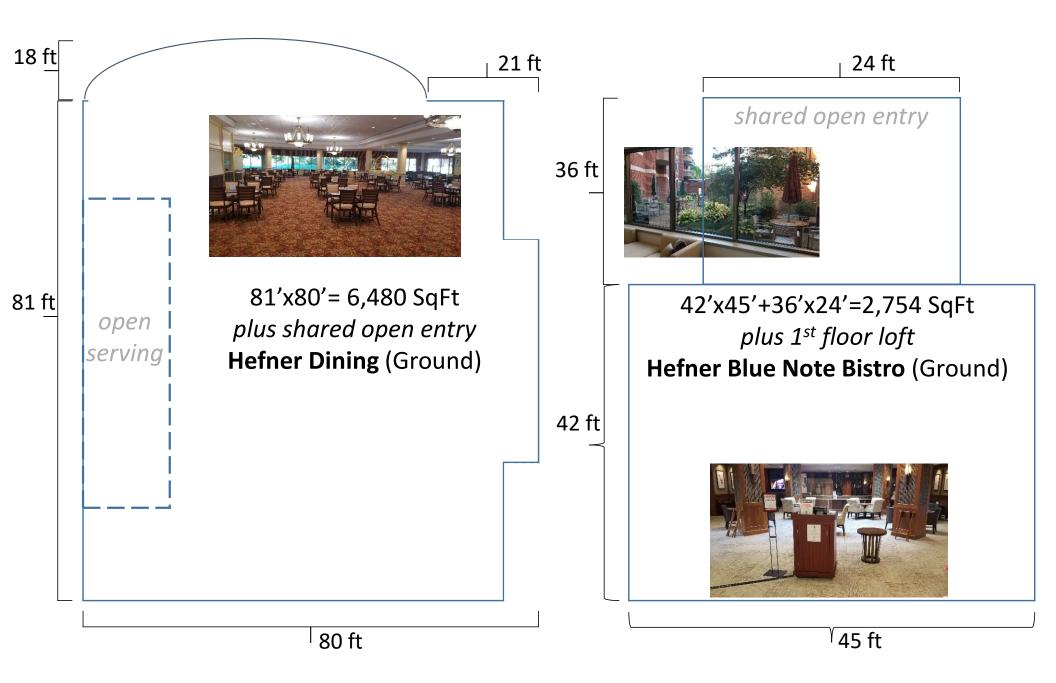
43'x27'=204 SqFt Conley Hall (Trott Ground) 32 people typical (mid obstacles)

25'x30'=240 SqFt **Kitchen/Exercise** (Trott Ground) **16 people typical** (mid obstacles)






Hefner Dining Areas



Administration Building - Lobby Floor Training Rooms



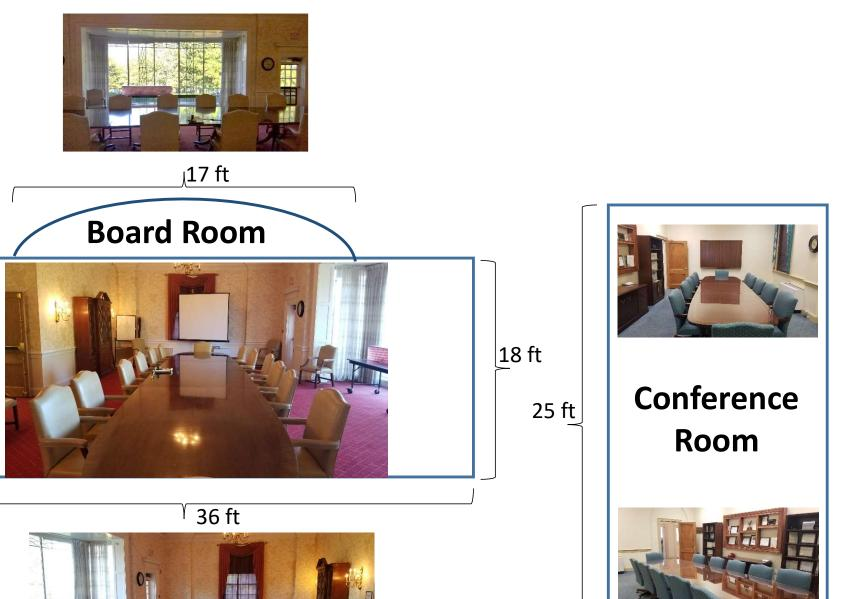








Administration Building – Lobby Floor



Frank Snyder, 2020/11/11

25 ft

14 ft